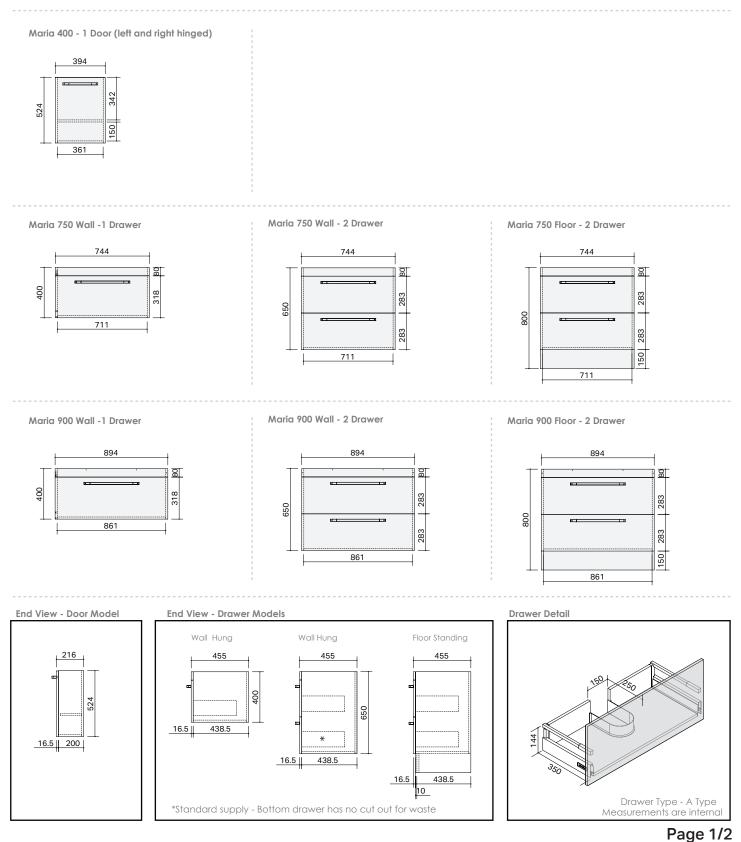
CABINET SPECIFICATIONS

Vanity Range: Maria Basin:

Basin: Amelia & Ida

Drawings depict cabinet only. Dotted lines indicate internal cabinet parts. Gaps inbetween doors and drawers are 2mm. All measurements are in millimetres and are +/- 2mm.



St Michel pursues a policy of continuing improvement in design and manufacturing of its products. The right is therefore reserved to vary specifications without notice | Revised 02/2024

St Michel Industries Ltd, PO Box 21 122, Henderson, Auckland | Phone: 09 837 4276 | www.stmichel.co.nz

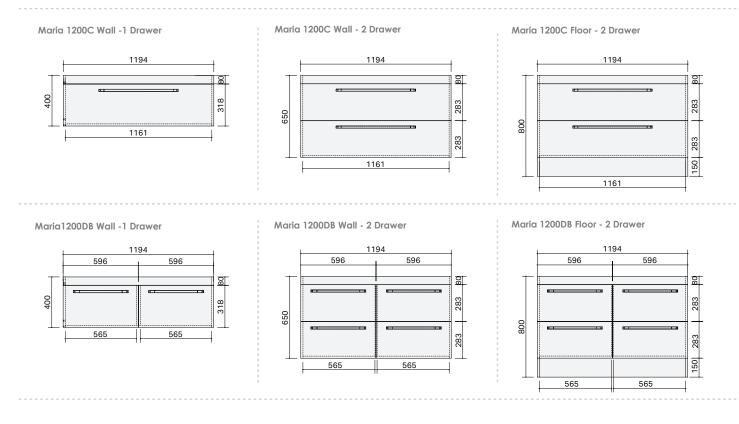
st.michel

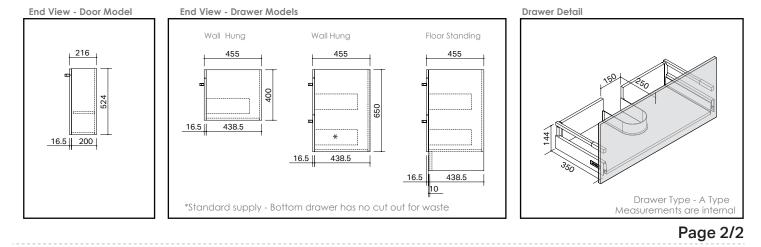
CABINET SPECIFICATIONS

Vanity Range: Maria

Basin: Amelia & Ida

Drawings depict cabinet only. Dotted lines indicate internal cabinet parts. Gaps inbetween doors and drawers are 2mm. All measurements are in millimetres and are +/- 2mm.





St Michel pursues a policy of continuing improvement in design and manufacturing of its products. The right is therefore reserved to vary specifications without notice | Revised 02/2024

St Michel Industries Ltd, PO Box 21 122, Henderson, Auckland | Phone: 09 837 4276 | www.stmichel.co.nz

