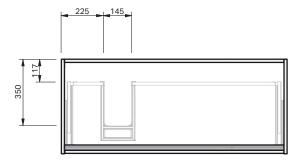
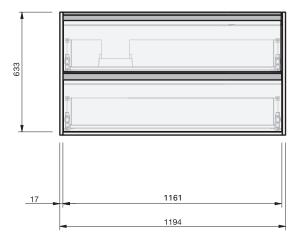
City 50 2Dr Wall **1200L Console**


CABINET SPECIFICATION













phone (09) 837 4276 email info@stmichel.co.nz stmichel.co.nz

IMPORTANT NOTE: Throughout this guide, dimensions may vary by $\pm 2mm$. Please read the installation manual for detailed information on installing the product. St. Michel pursues a policy of continuing improvement in design and manufacturing of its products. The right is therefore reserved to vary specifications without notice.