
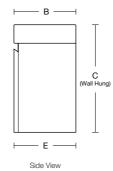
NEO PETITE



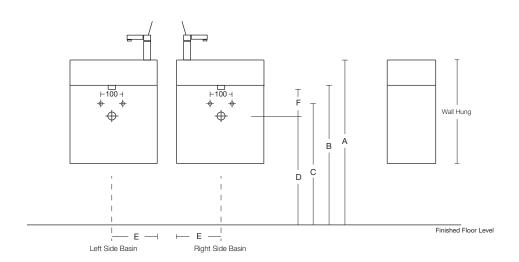
Neo Petite					
Description	А	В	С	D	Е
Neo Petite Wall 400 1d L/H,R/H	400	220	440	400	215





NEO PETITE

• Please note: With wall hung vanities, we suggest you adjust the measurements to suit your individual height preference.



Description	Basin	A (Basin Top)	B (Cabinet Height)	С	D	Е	F
Neo Petite	Eli 400	785	725	645	585	200	110

Standard Supply				
Tap Hole	1			
Colour	White			
Integral Overflow	No			

If you increase or decrease height of basin (i.e. dimension A) then $C+\mathsf{D}$ dimensions must be amended accordingly.

F measurement is bottom of basin outlet to centre of wall waste pipe - if another waste trap is used, you will have to confirm F measurement suits or adjust accordingly.

NOTE: Waste outlet positioned for standard chrome bottletrap and pop-up basin waste.

All dimensions are in millimetres nominal. St Michel Industries Ltd has the right to change product and specifications without notice. 11/12

