

BASIN SPECIFICATION

Glam 56A





550

275

190

60

380

6



Product Features	
Type of basin	Inset
Material of basin	Ceramic
Capacity of basin	16.0 litre
Overflow Configuration	No Overflow
Colour options	White (Gloss)

• The basin must be sealed to the top with an acetic cured silicone sealant.

Epoxy type sealants must not be used.

## INDICATES TOP SURFACE ------

IMPORTANT NOTE: Throughout this guide, dimensions may vary by ± 2mm. Please read the installation manual for detailed information on installing the product. St. Michel pursues a policy of continuing improvement in design and manufacturing of its products. The right is therefore reserved to vary specifications without notice. For full installation instructions visit stmichel.co.nz.

Date edited:



TOP SPECIFICATION

Glam 56A

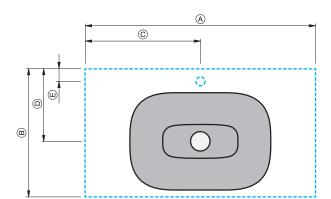
Cabinet range (refer to applica	ble cabinet spec	ification	s)		
LONDON 50					
Top Thickness (mm) (F)	Cherry Pi	e			
London	60				
The top must be sealed t sealant. Epoxy type seale	ants must not be	used		ired silico	ne
<ul> <li>Tops can be drilled on sit</li> </ul>					
<ul> <li>For wall mounted taps w</li> </ul>	e recommend u	sing a 20	00mm wa	all mixer	
Product Dimensions (mm)	A	₿	©	D	E
London - 750	750	510	375	255	-
	> 750	540	075		

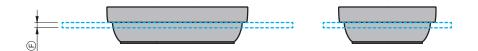
Product Dimensions (mm)	A	B	©	D	E
London - 750	750	510	375	255	-
London - 750 (wall mounted tap)	750	510	375	300	80
London - 900	900	510	450	255	-
London - 900 (wall mounted tap)	900	510	450	300	80
London - 1200	1200	510	600	255	-
London - 1200 (wall mounted tap)	1200	510	600	300	80
London - 1500 - LH	1500	510	378	255	-
London - 1500 - LH (wall mounted tap)	1500	510	378	300	80
London - 1500 - RH	1500	510	1122	255	-
London - 1500 - RH (wall mounted tap)	1500	510	1122	300	80
London - 1800 - LH	1800	510	453	255	-
London - 1800 -LH (wall mounted tap)	1800	510	453	300	80
London - 1800 - RH	1800	510	1347	255	-
London - 1800 - RH (wall mounted tap)	1800	510	1347	300	80

INDICATES TOP SURFACE -----

IMPORTANT NOTE: Throughout this guide, dimensions may vary by ± 2mm. Please read the installation manual for detailed information on installing the product. St. Michel pursues a policy of continuing improvement in design and manufacturing of its products. The right is therefore reserved to vary specifications without notice. For full installation instructions visit stmichel.co.nz.

Date edited:



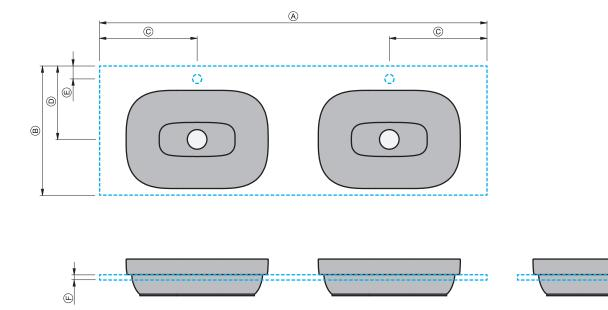




TOP SPECIFICATION

Glam 56A

LONDON 50			s)		
Top Thickness (mm) 🕞	Cherry P	ie			
London	60				
<ul> <li>The top must be sealed to the sealant. Epoxy type sealants</li> </ul>	-		acetic cu	ired silico	ne
	must not b	e used		ired silico	ne
sealant. Epoxy type sealants	must not b	e used rd hole s	aw		ne
<ul> <li>sealant. Epoxy type sealants</li> <li>Tops can be drilled on site w</li> </ul>	must not b	e used rd hole s	aw		
<ul> <li>sealant. Epoxy type sealants</li> <li>Tops can be drilled on site w</li> <li>For wall mounted taps we re</li> </ul>	must not b vith a standa	e used Ird hole s Ising a 20	aw D0mm wa	all mixer	
<ul> <li>sealant. Epoxy type sealants</li> <li>Tops can be drilled on site w</li> <li>For wall mounted taps we re</li> <li>Product Dimensions (mm)</li> <li>London 1500 - DB</li> </ul>	must not b with a standar commend u	e used Ird hole s Ising a 20	aw 00mm wa ©	all mixer	ne (
sealant. Epoxy type sealants Tops can be drilled on site w For wall mounted taps we re Product Dimensions (mm) London 1500 - DB (wall mounted tap)	must not b vith a standa commend u (A) 1500	e used Ird hole s Ising a 20 B 510	aw 00mm wa © 378	all mixer D 255	(



## INDICATES TOP SURFACE -----

IMPORTANT NOTE: Throughout this guide, dimensions may vary by ± 2mm. Please read the installation manual for detailed information on installing the product. St. Michel pursues a policy of continuing improvement in design and manufacturing of its products. The right is therefore reserved to vary specifications without notice. For full installation instructions visit stmichel.co.nz.

Date edited: