



#### BASIN SPECIFICATION

#### Glam 56AR



### Cabinet range (refer to applicable cabinet specifications)







#### LONDON 50

Product Features	
Type of basin	Inset
Material of basin	Ceramic
Capacity of basin	12.5 litre
Overflow Configuration	No Overflow
Colour options	White Gloss

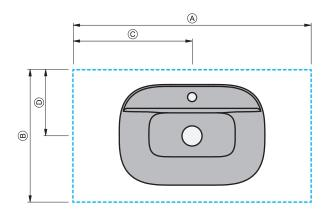
- The basin must be sealed to the top with an acetic cured silicone sealant.
- Epoxy type sealants must not be used.

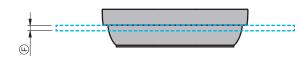
### INDICATES TOP SURFACE ---

IMPORTANT NOTE: Throughout this guide, dimensions may vary by  $\pm$  2mm. Please read the installation manual for detailed information on installing the product. St. Michel pursues a policy of continuing improvement in design and manufacturing of its products. The right is therefore reserved to vary specifications without notice. For full installation instructions visit stmichel.co.nz.

Date edited: 28 /	09 / 2020
-------------------	-----------

01/03









# TOP SPECIFICATION Glam 56AR

Cabinet range (refer to applicable cabinet specifications)



#### LONDON 50

Top Thickness (mm)	Cherry Pie	
London	60	

- The top must be sealed to the vanity unit with an acetic cured silicone sealant. Epoxy type sealants must not be used
- Tops can be drilled on site with a standard hole saw
- For wall mounted taps we recommend using a 200mm wall mixer

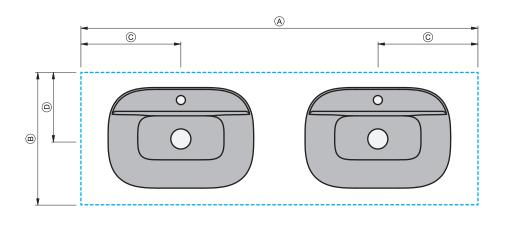
Product Dimensions (mm)	A	B	©	<b>(D)</b>	(E)
London - 750	750	510	375	255	-
London - 900	900	510	450	255	-
London - 1200	1200	510	600	255	-
London - 1500 - LH	1500	510	378	255	-
London - 1500 - RH	1500	510	1122	255	-
London - 1800 - LH	1800	510	453	255	-
London - 1800 - RH	1800	510	1347	255	-

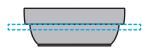
## INDICATES TOP SURFACE --

IMPORTANT NOTE: Throughout this guide, dimensions may vary by  $\pm$  2mm. Please read the installation manual for detailed information on installing the product. St. Michel pursues a policy of continuing improvement in design and manufacturing of its products. The right is therefore reserved to vary specifications without notice. For full installation instructions visit strnichel.co.nz.

Date edited:	16 / 11 / 2020
--------------	----------------

02/03







# TOP SPECIFICATION Glam 56AR

Cabinet range (refer to applicable cabinet specifications)



## LONDON 50

Top Thickness (mm)	Cherry Pie	
London	60	

- The top must be sealed to the vanity unit with an acetic cured silicone sealant. Epoxy type sealants must not be used
- Tops can be drilled on site with a standard hole saw
- For wall mounted taps we recommend using a 200mm wall mixer

Product Dimensions (mm)	A	B	©	(D)	E
London - 1500 - DB	1500	510	375	255	-
London - 1800 - DB	1800	510	453	255	-

## INDICATES TOP SURFACE

IMPORTANT NOTE: Throughout this guide, dimensions may vary by  $\pm$  2mm. Please read the installation manual for detailed information on installing the product. St. Michel pursues a policy of continuing improvement in design and manufacturing of its products. The right is therefore reserved to vary specifications without notice. For full installation instructions visit strnichel.co.nz.

**Date edited:** 16 / 11 / 2020

03/03