



### BASIN SPECIFICATION

### Pride



## Cabinet range (refer to applicable cabinet specifications)







Product Features	
Type of basin	Inset
Material of basin	Cherry Pie®
Capacity of basin	10 litre
Overflow Configuration	No Overflow
Colour options	White (Matte)

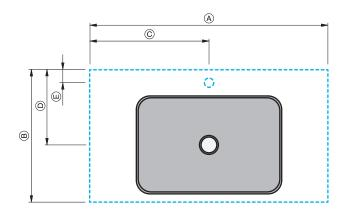
- The basin must be sealed to the top with an acetic cured silicone sealant.
- Epoxy type sealants must not be used.

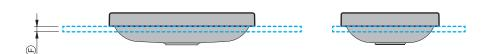
## INDICATES TOP SURFACE ---

IMPORTANT NOTE: Throughout this guide, dimensions may vary by  $\pm\,2\text{mm}.$  Please read the installation manual for detailed information on installing the product. St. Michel pursues a policy of continuing improvement in design and manufacturing of its products. The right is therefore reserved to vary specifications without notice. For full installation instructions visit stmichel.co.nz.

Date edited:	10 / 02 / 2021
	107 027 2021

01 / 03







# TOP SPECIFICATION Pride

Cabinet range (refer to applicable cabinet specifications)





#### LONDON 50

Top Thickness (mm)	(F)	Cherry Pie	
London		60	

- The top must be sealed to the vanity unit with an acetic cured silicone sealant. Epoxy type sealants must not be used
- Tops can be drilled on site with a standard hole saw
- For wall mounted taps we recommend using a 200mm wall mixer

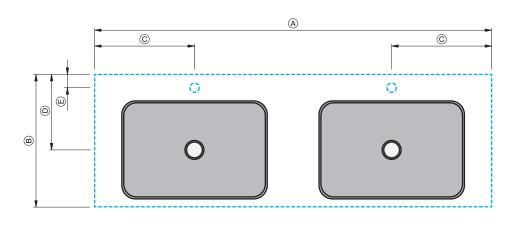
		-			
Product Dimensions (mm)	(A)	B	©	<b>(D)</b>	E
London - 750	750	510	375	300	80
London - 750 (wall mounted tap)	750	510	375	255	-
London - 900	900	510	450	300	80
London - 900 (wall mounted tap)	900	510	450	255	-
London - 1200	1200	510	600	300	80
London - 1200 (wall mounted tap)	1200	510	600	255	-
London - 1500 - LH	1500	510	378	300	80
London - 1500 - LH (wall mounted tap)	1500	510	378	255	-
London - 1500 - RH	1500	510	1122	300	80
London - 1500 - RH (wall mounted tap)	1500	510	1122	255	-
London - 1800 - LH	1800	510	453	300	80
London - 1800 -LH (wall mounted tap)	1800	510	453	255	-
London - 1800 - RH	1800	510	1347	300	80
London - 1800 - RH (wall mounted tap)	1800	510	1347	255	-
INDICATED TOD OURSEADS					

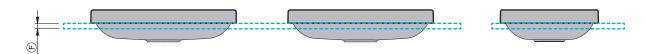
INDICATES TOP SURFACE --

IMPORTANT NOTE: Throughout this guide, dimensions may vary by  $\pm$  2mm. Please read the installation manual for detailed information on installing the product. St. Michel pursues a policy of continuing improvement in design and manufacturing of its products. The right is therefore reserved to vary specifications without notice. For full installation instructions visit strnichel.co.nz.

Date edited:	10 / 02 / 2021
--------------	----------------

02/03







# TOP SPECIFICATION Pride

Cabinet range (refer to applicable cabinet specifications)







#### LONDON 50

Top Thickness (mm)	Cherry Pie	
London	60	

- The top must be sealed to the vanity unit with an acetic cured silicone sealant. Epoxy type sealants must not be used
- Tops can be drilled on site with a standard hole saw
- For wall mounted taps we recommend using a 200mm wall mixer

Product Dimensions (mm)	(A)		©	<b>D</b>	E
London - 1500 - DB	1500	510	378	300	80
London - 1500 - DB (wall mount tap)	1500	510	378	255	-
London - 1800 - DB	1800	510	453	300	80
London - 1800 - DB (wall mount tap)	1800	510	453	255	_

IMPORTANT NOTE: Throughout this guide, dimensions may vary by  $\pm$  2mm. Please read the installation manual for detailed information on installing the product. St. Michel pursues a policy of continuing improvement in design and manufacturing of its products. The right is therefore reserved to vary specifications without notice. For full installation instructions visit stmichel.co.nz.

INDICATES TOP SURFACE

**Date edited:** 10 / 02 / 2021

03 / 03