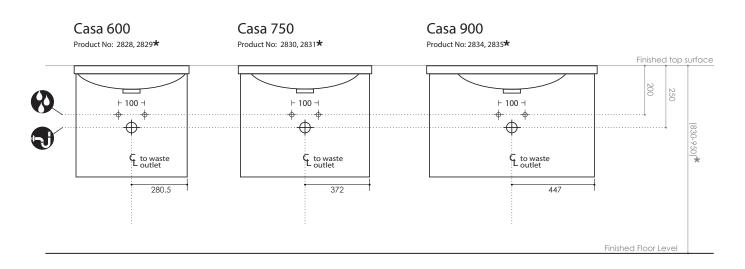
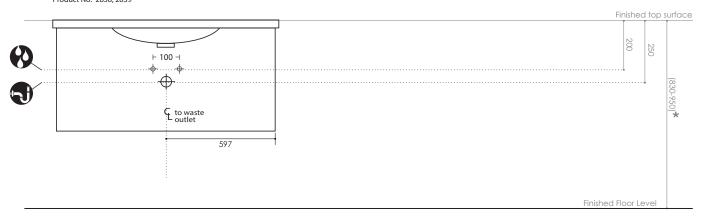
PLUMBING POSITIONS

Vanity RangeCasaBasinCorinne - Mineral Cast

- We suggest that you install your Wall hung vanity between 830-950mm high to the finished top surface. Floor mounted vanities have set heights
- For internal division positions please refer to cabinet specifications
- Note: Waste outlet positioned for standard chrome bottletrap and pop up basin waste.
- Illustrations are representations and not to scale



Casa 1200 Product No: 2838, 2839*



*Floor mounted vanities will have a finished top surface height of : 830mm

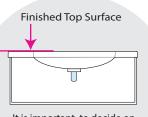
Floor Standing vanites can also be plumbed through the floor



st.miche

St Michel pursues a policy of continuing improvement in design and manufacturing of its products. The right is therefore reserved to vary specifications without notice | Revised 01/2018

St Michel Industries Ltd, PO Box 21 122, Henderson, Auckland | Phone: 09 837 4276 | www.stmichel.co.nz



It is important to decide on what height you want your finished top surface from the floor, this will determine where your plumbing will be positioned.