
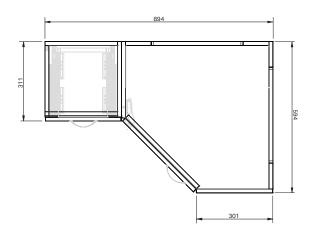
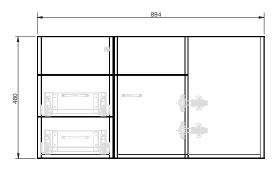
Stella Corners 1Dr 2Dwr Wall **900x600**

CABINET SPECIFICATION











phone (09) 837 4276 email info@stmichel.co.nz stmichel.co.nz

IMPORTANT NOTE: Throughout this guide, dimensions may vary by ± 2 mm. Please read the installation manual for detailed information on installing the product. St. Michel pursues a policy of continuing improvement in design and manufacturing of its products. The right is therefore reserved to vary specifications without notice.