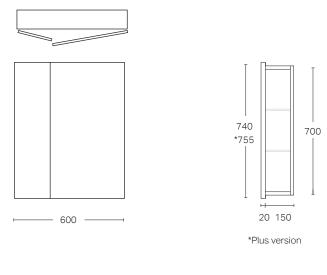
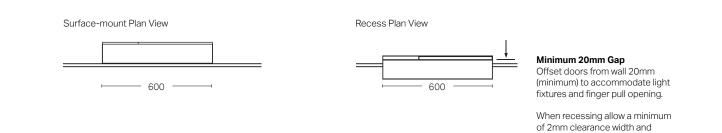


| | 35 YEARS AQUAEDCE SSSh |
|---------------------|---|
| Product Features | |
| Product Code | Dante Deep 600 / 90470 Dante Deep 600 with demister/ 90470D Dante Deep Plus 600 / 90480 Dante Deep Plus 600 with demister/ 90480D |
| Product Description | Dante Deep 600 Dante Deep Plus 600 |
| Door Configuration | 2 Door |
| Notes | Glass shelves are adjustable on Dante Deep. Mirror Cabinet can be surface-mounted or recessed. Optional Demister Pad upgrade available. See page 2 for more information. |






IMPORTANT NOTE: Throughout this guide, dimensions may vary by ± 2 mm. Please read the installation manual for detailed information on installing the product. St. Michel pursues a policy of continuing improvement in design and manufacturing of its products. The right is therefore reserved to vary specifications without notice.

phone (09) 837 4276 email info@stmichel.co.nz stmichel.co.nz

height for ease of fitting.

Dante Demister

MIRROR CABINET SPECIFICATION



600 Models

| Product Features | |
|---------------------|---|
| Product Code | Demister / 511 |
| Product Description | Dante Demister Upgrade / 17.9w 230v |
| Notes | Demister size 525 x 210mm, see shaded demister location on drawing. Demister pad models all include extra mirror on inside of demister door. |
| | Demister pad wiring exit points are top of door, hinge side - x marks the spot on the drawing. This means cabinets cannot be flipped during installation. |

IMPORTANT NOTE: Throughout this guide, dimensions may vary by $\pm 2 \text{ mm}$. Please read the installation manual for detailed information on installing the product. St. Michel pursues a policy of continuing improvement in design and manufacturing of its products. The right is therefore reserved to vary specifications without notice.



phone (09) 837 4276 email info@stmichel.co.nz stmichel.co.nz