
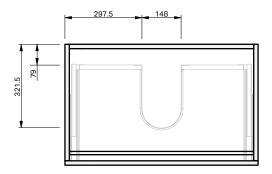
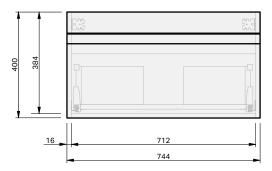
## Lulu 46 **750** Wall - 1 Drawer

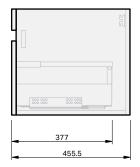
**CABINET SPECIFICATION** 













phone (09) 837 4276 email info@stmichel.co.nz stmichel.co.nz

**IMPORTANT NOTE:** Throughout this guide, dimensions may vary by  $\pm 2mm$ . Please read the installation manual for detailed information on installing the product. St. Michel pursues a policy of continuing improvement in design and manufacturing of its products. The right is therefore reserved to vary specifications without notice.